# **TANSEL Measurement Guide**



		la a ! .a a.		41		t /:t	Cabinat	
	meachrem	nama	OHA	ınan	more	rol III	Laninei	
	measured)	being	one	than	more	ret (it	Cabinet	

- Internal cabinet width (wall to wall): \_\_\_\_\_mm
- 2 Internal cabinet depth (back to front edge): \_\_\_\_\_mm
- 3 Internal cabinet height: mm
- 4 Door obstruction: \_\_\_\_\_ mm
- 5 Hinge block thickness: \_\_\_\_\_mm
- 6 Number of door(s): \_\_\_\_\_
- If shelves fixed, distance in between: \_\_\_\_\_\_, \_\_\_\_\_, \_\_\_\_\_, \_\_\_\_\_ mm
- Total number of shelves, inc. base of cabinet:

#### TIPS

- Don't measure an adjustable shelf
- Don't measure the shelf, it may be less than overall depth
- Remove adjustable shelves to maximise storage
- If your cabinet width measures, say 565mm, check again
- Hinge block thickness is very important to help us determine what clearances you need

### "STANDARD" EXTERNAL CABINET WIDTHS

Cabinet/carcass walls use 16mm or 18mm. The majority of Australian made and flat pack cabinets are 16mm. Ikea® cabinets use 18mm board.

## Examples (if 16mm board):

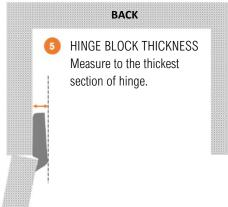
External	300	400	450	500	600	700
Internal	268	368	418	468	568	668

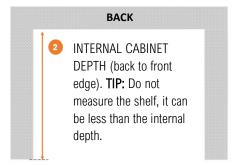
Email your measurements to info@tansel.com.au for product advice.

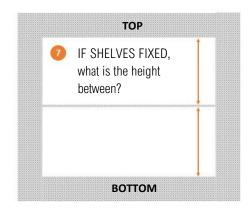
(02) 9440 9800

www.tansel.com.au













## OTHER OBSTRUCTIONS?

If your cabinet has obstructions, like pipes or an irregular shape, please send a photo or provide hand sketch.

Also note if you have doors that do not fully open.

